

10A, 50V - 1000V Standard Surface Mount Rectifier

FEATURES

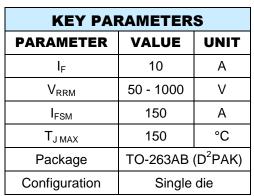
- Glass passivated chip junction
- High efficiency, Low V_F
- High current capability
- High surge current capability
- Low power loss
- Moisture sensitivity level: level 1, per J-STD-020
- RoHS Compliant
- Halogen-free according to IEC 61249-2-21

APPLICATIONS

- DC to DC converter
- Switching mode converters and inverters
- General purpose

MECHANICAL DATA

- Case: TO-263AB (D²PAK)
- Molding compound meets UL 94V-0 flammability rating
- Terminal: Matte tin plated leads, solderable per J-STD-002
- Meet JESD 201 class 1A whisker test
- Polarity: As marked
- Weight: 1.42g (approximately)











TO-263AB (D²PAK)



PARAMETER	SYMBOL	GPAS	GPAS	GPAS	GPAS	GPAS	GPAS	GPAS	
		1001	1002	1003	1004	1005	1006	1007	UNIT
Marking code on the device		GPAS 1001	GPAS 1002	GPAS 1003	GPAS 1004	GPAS 1005	GPAS 1006	GPAS 1007	
Repetitive peak reverse voltage	V_{RRM}	50	100	200	400	600	800	1000	V
Reverse voltage, total rms value	V _{R(RMS)}	35	70	140	280	420	560	700	V
Forward current	I _F	10				Α			
Surge peak forward current, 8.3ms single half sine wave superimposed on rated load	I _{FSM}	150				А			
Junction temperature	TJ	-55 to +150				°C			
Storage temperature	T_{STG}	-55 to +150			°C				



Taiwan Semiconductor

THERMAL PERFORMANCE				
PARAMETER	SYMBOL	TYP	UNIT	
Junction-to-case thermal resistance	R _{eJC}	4	°C/W	

ELECTRICAL SPECIFICATIONS (T _A = 25°C unless otherwise noted)					
PARAMETER	CONDITIONS	SYMBOL	TYP	MAX	UNIT
Forward voltage ⁽¹⁾	I _F = 10A, T _J = 25°C	V _F	-	1.10	V
Reverse current @ rated V _R ⁽²⁾	T _J = 25°C		-	5	μA
Reverse current @ rated V _R	T _J = 125°C	I _R	-	100	μA
Junction capacitance	1MHz, V _R = 4.0V	CJ	50	-	pF

Notes:

- 1. Pulse test with PW = 0.3ms
- 2. Pulse test with PW = 30ms

ORDERING INFORMATION				
ORDERING CODE ⁽¹⁾	PACKAGE	PACKING		
GPAS10x	TO-263AB (D ² PAK)	800 / Tape & Reel		

Notes:

1. "x" defines voltage from 50V(GPAS1001) to 1000V(GPAS1007)



CHARACTERISTICS CURVES

 $(T_A = 25^{\circ}C \text{ unless otherwise noted})$

Fig.1 Forward Current Derating Curve

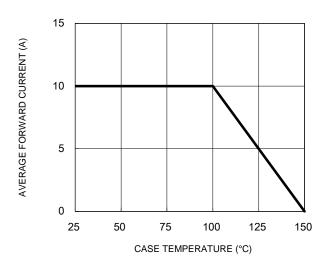


Fig.3 Typical Reverse Characteristics

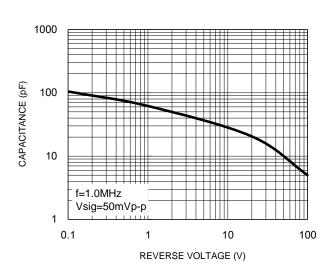
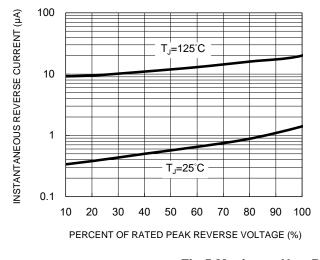


Fig.2 Typical Junction Capacitance

Fig.4 Typical Forward Characteristics



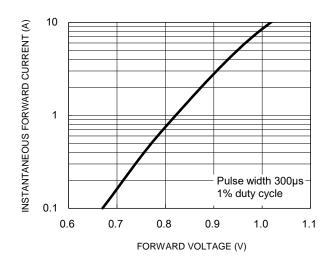
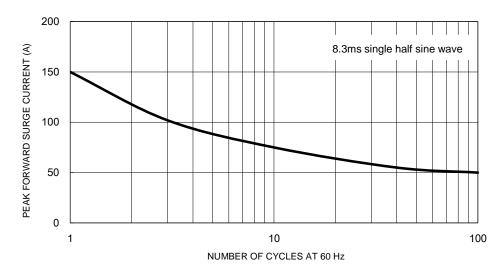


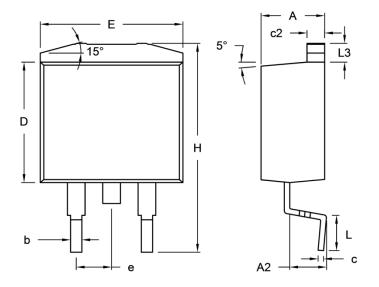
Fig.5 Maximum Non-Repetitive Forward Surge Current





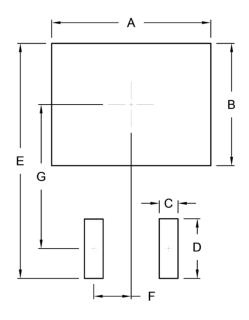
PACKAGE OUTLINE DIMENSIONS

TO-263AB (D²PAK)



DIM.	Unit (mm)		Unit (inch)	
DIN.	Min.	Min. Max.		Max.	
Α	4.44	4.70	0.175	0.185	
A2	2.03	2.79	0.080	0.110	
b	0.68	0.94	0.027	0.037	
С	0.36	0.53	0.014	0.021	
c2	1.14	1.40	0.045	0.055	
D	8.25	9.25	0.325	0.364	
E	-	10.50	-	0.413	
е	2.41	2.67	0.095	0.105	
Н	14.60	15.88	0.575	0.625	
L	2.29	2.79	0.090	0.110	
L3	1.14	1.40	0.045	0.055	

SUGGESTED PAD LAYOUT



Symbol	Unit (mm)	Unit (inch)
Α	10.80	0.425
В	8.30	0.327
С	1.27	0.050
D	4.05	0.159
E	15.95	0.628
F	2.54	0.100
G	9.775	0.385

MARKING DIAGRAM



P/N = Marking Code G = Green Compound

YWW = Date Code = Factory Code



Taiwan Semiconductor

Notice

Specifications of the products displayed herein are subject to change without notice. TSC or anyone on its behalf assumes no responsibility or liability for any errors or inaccuracies.

Purchasers are solely responsible for the choice, selection, and use of TSC products and TSC assumes no liability for application assistance or the design of Purchasers' products.

Information contained herein is intended to provide a product description only. No license, express or implied, to any intellectual property rights is granted by this document. Except as provided in TSC's terms and conditions of sale for such products, TSC assumes no liability whatsoever, and disclaims any express or implied warranty, relating to sale and/or use of TSC products including liability or warranties relating to fitness for a particular purpose, merchantability, or infringement of any patent, copyright, or other intellectual property right.

The products shown herein are not designed for use in medical, life-saving, or life-sustaining applications. Customers using or selling these products for use in such applications do so at their own risk and agree to fully indemnify TSC for any damages resulting from such improper use or sale.